# **GRUNDFOS INSTRUCTIONS**

## HYDRO 2000 PFU

# Quick Guide



2

### **Before starting**



Do not start the booster set until it has been filled with water and vented.

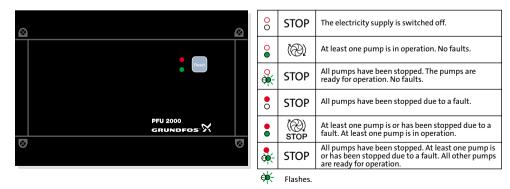
Start/stop



Switch the electricity supply on and off by means of the switch on the control box. The pumps will start approx. 15 secs. after the electricity supply has been switched on.

3

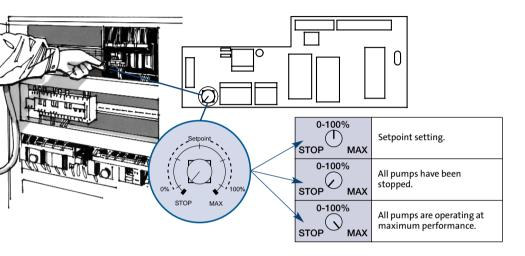
#### PFU 2000 front cover





## Setpoint setting

4



Settings

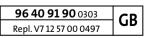
#### **Factory setting**

Date

Setpoint

#### **Customer settings**

Date	Setpoint	Initials



Subject to alterations.





5